

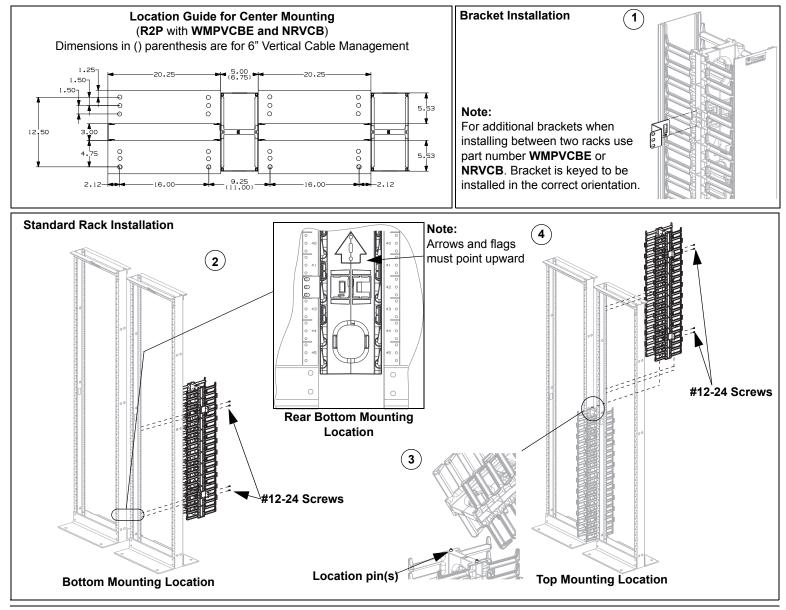
© Panduit Corp. 2017

INSTRUCTIONS CM308F

PART NUMBERS

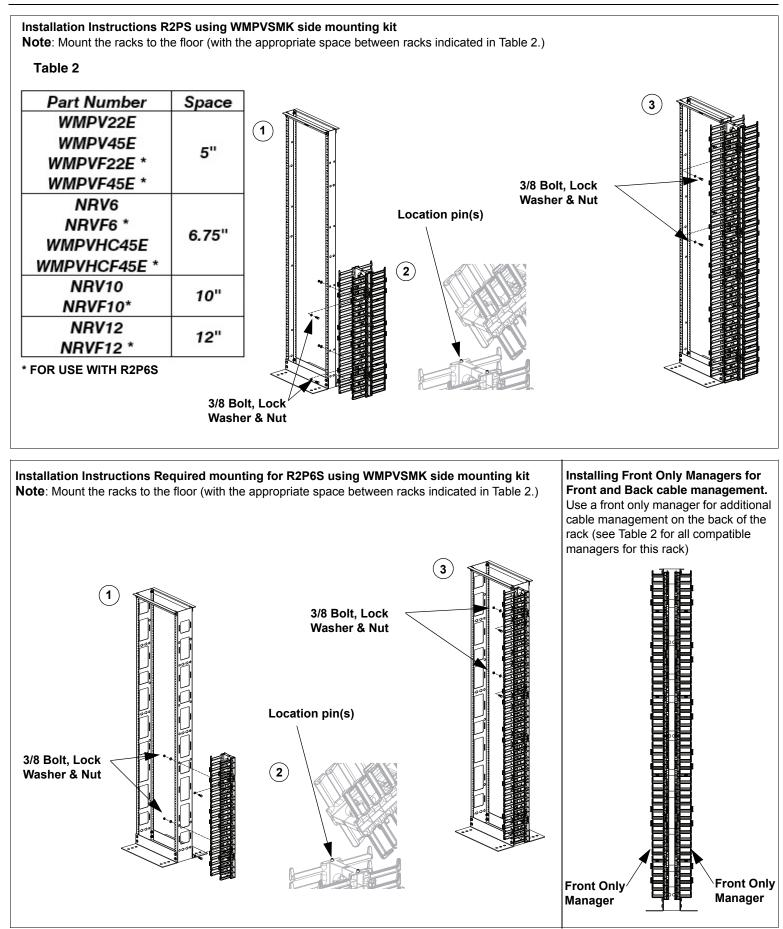
Table 1

| VERTICAL CABLE MANAGEMENT | | Mounting Kits (sold separately) | Racks | Doors |
|---|--|---|--|------------------------------|
| Front/Rear WMPV22E WMPV45E WMPVHC45E | Front Only WMPVF22E WMPVF45E WMPVHCF45E | WMPVCBE, NRVCB (Center Mount) (Standard mounting for Panduit 2 and 4 post racks racks. One kit Included.) | R2P Series of Racks R4P Series of Racks ER4P Series of Racks | WMPV Includes Cover |
| NRV6 NRV10 NRV12 | NRVF6 NRVF10 NRVF12 | WMPVSMK (Side Mount) (Optional Mounting for 4 post racks and R2PS) (Required Mounting for R2P6S) | R2P Series of Racks R4P Series of Racks | NRD6B1 NRD10B1 NRD12B1 |



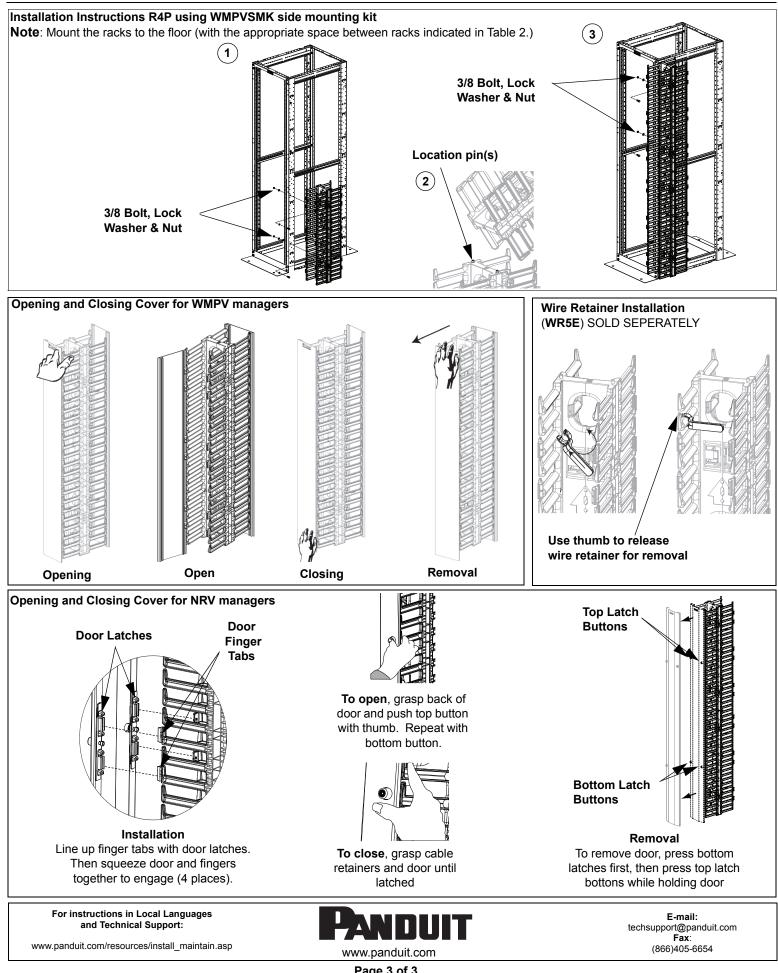
FOR TECHNICAL SUPPORT www.panduit.com/resources/install_maintain.asp

INSTRUCTIONS CM308F



FOR TECHNICAL SUPPORT www.panduit.com/resources/install_maintain.asp

INSTRUCTIONS CM308F



Page 3 of 3